

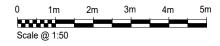
Front Elevation



Proposed Scale Parameters

Open Market - Two Bedroom

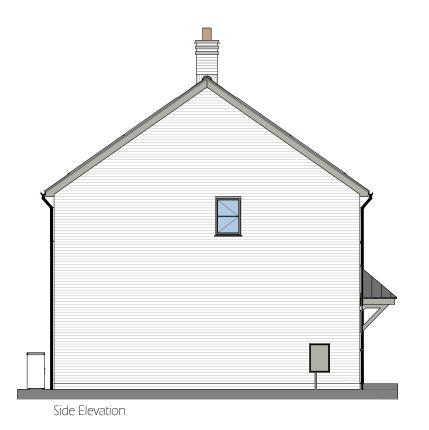
| ι | Jnit Type | Width | Depth | Ridge Height | | |
|---|-----------|-------------|---------|--------------|--|--|
| F | Rhiwbina | 4.5m - 5.5m | 8m - 9m | 8m - 9m | | |

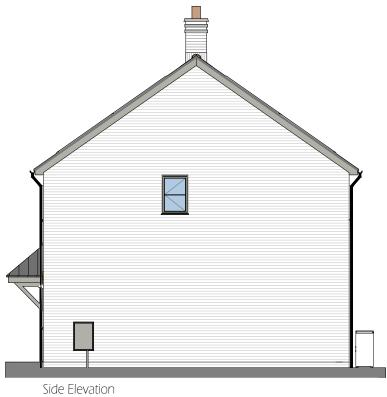


Side Elevation



| Original sheet size | | | | | | | | |
|--|---|------------------|--|--|-----------------------|--|--|--|
| Iole: This Drawing is copyright, its use or reproduction is subject to permission if from Spring Design: consultancy Limited. All rights are reserved until vacies are paid in full. Contact SDC regarding terms conditions. Check printed scale, responsibility is not accepted for reproduction of digital media or neasuring from this document. Only fligured exponsibility will be taken for any design used for construction prior to receipt of relevant approvals. | X | Date XX.XX.XX | | | Description XXXXXX | | | |
| | _ | | | | | | | |





| Client: | | Project: | | Drawing Title: | | | | |
|--|--|------------------------------|-----------|-----------------------------------|------------------------|--|---|--|
| Pobl Group | | Crymlyn Grove Skewen | | Rhiwbina Elevations (illustrative | | | spring spring | |
| Drawing Status: PLANNING SUBMISSION | | Drawn By: Checked: Director: | 1:50 @ A1 | Job No: 2285 | Drawing No. RHI(03)300 | | Unit 2 Chapel Barns Merthyr Mawr Bridgend CF32 OLS t: 01656 656267 e:mail@spring-consultancy.co.uk | |